



**DANILO SILVA** 

Entrepreneur & Truck Specialist

# **WELCOME!**

Hey there, future trucking legends! Danilo Silva at your service. Buckle up as we dive into your first-ever journey toward a Commercial Driver License (CDL) in the great state of New Jersey. We're keeping it simple, straight, and geared for those hitting the road for the first time!



**Article Benefits of Obtaining a CDL** 

**Chapter 1 CDL Qualifications and Required Documents** 

**Chapter 2 Obtaining your CDL Permit** 

**Chapter 3 CDL Knowledge Test** 

**Article 8 CDL Disqualifying Medical Conditions** 

**Chapter 4 Practicing at Driving School** 

**Chapter 5** Final Road Test





# Benefits of Obtaining a CDL

Thinking about trying something new for work—something that pays well, has job security, and lots of job options? Ever considered getting your CDL and becoming a truck driver? I've got five good reasons why doing that could be a great idea. So, let's break it down and see if it's the right fit for you!

# Escape the 9-to-5 Grind

Say goodbye to office life and hello to the open road. Truck driving is an adventure, offering sights most miss in their daily grind. If the thought of another desk job bores you, truck driving is the breath of fresh air you need.

# **High Demand & Job Security**

The demand for truck drivers is sky-high. America relies on goods moving across the country, and CDL holders like you are in demand. Job security? Absolutely. US Truck opens doors to companies eager to hire new drivers for exciting routes.

# **Countless Career Paths**

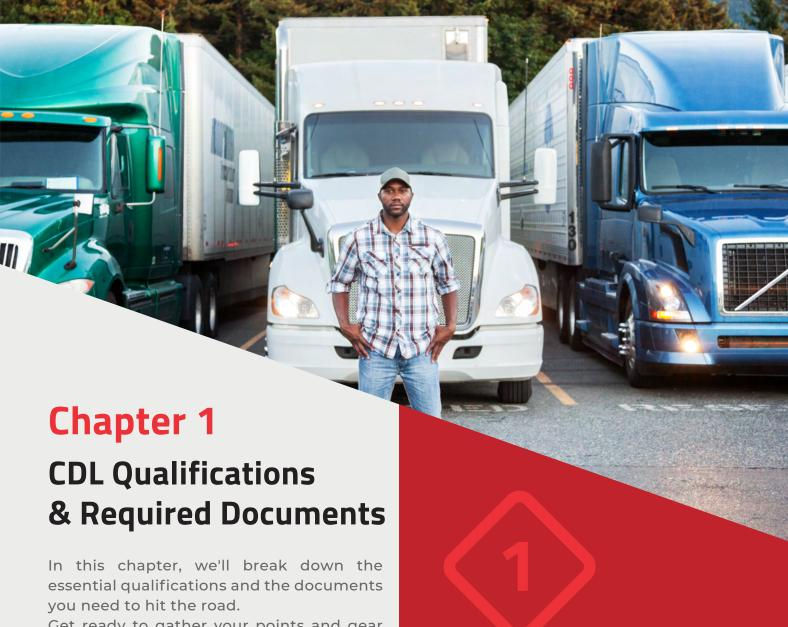
With a CDL, endless job options await! Local, regional, or the open road—choose your path. Go solo or team up. Beyond trucks, your CDL unlocks doors to bus driving, garbage trucks, dump trucks, and more. It's your key to diverse job adventures!

# **Sweet Paychecks and Benefits**

Let's talk money. A truck driving career fills your pockets, with an average of \$70,000 in your first year. Your income potential? Sky's the limit. Sign-on bonuses, health insurance, paid vacation—companies are rolling out the red carpet. Work hard, and doors will open left and right.

# No Degree, No Debt - Just Drive

Forget student loans and degrees. CDL training is your low-cost ticket to a rewarding career. US Truck has financial aid options, especially for our military veterans and their families. It's an investment that pays off without breaking the bank.



Get ready to gather your points and gear up for the journey!

# 1.1 QUALIFICATIONS

Be a US Citizen or a non-US Citizen with lawful permanent resident status.
Be at least 18 years old.
Hold a basic New Jersey driver's license (Class D).
Have at least 20/40 vision in each eye with or without glasses.
Be physically fit.*  * Check Page 8 (Medical Conditions)

# **1.2 REQUIRED DOCUMENTS**

Proof of Legal Presence in the US (Certify at least one):

**Work Permit** 

Or Green Card

Or American Passport

**Mandatory for All Applicants** 

Social Security Number

DOCUMENTS READY? LET'S GET THE PERMIT!







# Chapter 2 **Obtaining your Permit**

Now that you're prepped, let's dive into the process of obtaining your CDL permit. This chapter covers everything from the application to scheduling that crucial first step.

# 2.1 COMPLETE THE APPLICATION FORM

Print and fill out the Application for Commercial Driver License. This form is your ticket to getting behind the wheel, so make sure to have it ready before hitting the agency.



### ACCESS THE LINK BELOW TO GET THE FORM:

https://www.state.nj.us/mvc/pdf/license/BA-208C.pdf

# 2.2 GATHER YOUR POINTS OF ID

Before heading to the agency, ensure you have your 6 Points of ID:

- ✓ Social Security card
- ✓ Proof of address
- Proof of legal presence in the US



### CHECK ALL THE DOCUMENTS LIST ON THE LINK BELOW:

https://www.state.nj.us/mvc/license/6pointid.htm



# PRO TIP: You can take the knowledge test on the same day you obtain your permit

However, before doing so, make sure to read the Ebook thoroughly until the end to grasp all the essential information, especially about the written test!









# **Chapter 2: Obtaining your CDL Permit**

# 2.3 SCHEDULE YOUR PERMIT APPOINTMENT

Making an appointment for your CDL permit is a smart move. It ensures a smoother process and minimizes your waiting time. Check online for available slots and secure your spot.

# براک براک

### **ONLINE APPOINTMENT LINK:**

https://telegov.njportal.com/njmvc/AppointmentWizard

Select Option: CDL PERMIT OR ENDORSEMENT - (NOT FOR KNOWLEDGE TEST)



CLASS

# 2.4 PREPARE FOR THE \$125 EXAMINATION TEST RECEIPT FEE

When you arrive at the agency at your scheduled time, be prepared to cover the \$125 commercial examination test receipt fee. Please note that this fee is non-refundable. You can make the payment using any of the following methods: credit card, check, money order, or cash.




# PRO TIP: Why you should go for a Class A CDL

Choosing a Class A CDL brings multiple perks for truck drivers. Expect higher pay, expanded job options, and the ability to drive a variety of commercial vehicles, from tractor-trailers to flatbeds. This license sets the stage for a long-term, interstate career, allowing you to explore different routes and distances. With a growing demand for Class A CDL holders, you'll find diverse job opportunities and the chance to operate everything up to a semi-truck.

# Chapter 2 Checklist

ENSURE THAT YOU HAVE COMPLETED ALL THE STEPS BELOW BEFORE HEADING TO YOUR APPOINTMENT!

COMPLETE THE APPLICATION FOR CDL	
GATHER YOUR POINTS OF ID	
SCHEDULE YOUR CDL PERMIT APPOINTMENT	
PREPARE FOR THE \$125 EXAMINATION	





# Chapter 3 CDL Knowledge Test

Gear up for the knowledge test! This chapter is your go-to guide for acing the written exam. We'll explore the CDL manual, tips for studying, and what to expect on test day. Here's your roadmap:


# 3.1 MASTERING THE MANUAL

Before diving into scheduling your exams, it's crucial to master the CDL Manual. Study it diligently to familiarize yourself with the rules of the road, safety regulations, and everything you need to know for the exams.



# **LATEST MANUAL LINK:**

https://www.state.nj.us/mvc/about/manuals.htm



# · PRO Tip: How to study

- Break down your study sessions into manageable chunks.
- Utilize flashcards to reinforce key concepts.
- Take practice tests to assess your understanding.
- On exam day, focus on questions you're confident about and skip those you're uncertain about. There's a good chance you may find the answers to the uncertain ones while working on the rest of the test.

# RECOMMENDED TOOLS



WEBSITE CDLStudy.com









# **Chapter 3: CDL Knowledge Test**

# **3.2 SCHEDULING YOUR TEST**

If you're not quite ready to take the test when you receive your Examination Test Receipt, no worries! Make sure to schedule your appointment for the test at your convenience. This way, you can choose the right time to showcase your newfound knowledge.

The New Jersey Motor Vehicle Commission (NJMVC) offers a user-friendly online scheduling system, allowing you to choose a date and time that suits your schedule.



### SELECT THE "CDL KNOWLEDGE TEST" OPTION ON THE LINK BELOW:

https://telegov.njportal.com/njmvc/AppointmentWizard

# 3.3 UNDERSTANDING THE EXAMS

The CDL knowledge test comprises three essential exams, each focusing on specific aspects:

General Test Air Brake Test Combination Test



# PRO Tip: One Exam at a Time!

While you have the option to tackle all three exams in one go, consider the wisdom of focusing on one at a time. After successfully passing one exam, you can schedule the next one for another day and progress to the next, gradually building your expertise. This approach can enhance your understanding and boost your confidence step by step.

### 3.4 SECURING YOUR MEDICAL CARD

After conquering the knowledge exams, it's time to ensure you're physically fit for the road. Schedule a visit to a certified medical examiner to obtain your Medical Examiner's Certificate. This step is crucial and ensures that you meet the necessary health requirements for holding a CDL.

MEDICAL SERVICES RECOMMENDATIONS IN NEW JERSEY



CONCENTRA.COM



# **Important Information**

# 8 CDL Disqualifying Medical Conditions

As you gear up for the CDL adventure, there's a pit stop we need to make understanding the ins and outs of medical conditions that can affect your journey. Let's dive into the world of CDL disqualifying medical conditions and how you can steer through them.



# **Heart Conditions**

Your heart's crucial, no doubt. Heart attacks or chest pains might throw a wrench in your plans, but with proper treatment, you can rev up your engine again.



# (O) Epilepsy

Seizures on the road? That's a no-go. But if you've got your epilepsy in check, an FMSCA application might put you back on track.



# **Vertigo**

Balance is key when driving. Vertigo or inner ear issues can throw you off balance. Stay steady, and you'll be back on the road.



# **Vision or Hearing Loss**

Seeing and hearing are driving essentials. If you face loss in these departments, the CDL might be a tough nut to crack. Stay alert and aware!



# **Diabetes**

Diabetes won't slam the brakes on your CDL dreams. Keep it in check with meds and diet, and you're good to go.



# -**V**- Hypertension

High blood pressure's a roadblock, especially if it hits Stage 3. Manage it well, and you might see a green light for your CDL.



# Respiratory Conditions

Breathing issues like asthma or sleep apnea can affect your long-haul game. The DOT might consider it a hurdle, so keep those airways clear.



# **Drug Use and Abuse**

Drugs and driving don't mix. Even prescribed meds can raise a red flag. Stay clean, and you'll be on the right track.

Failing a medical exam doesn't slam the brakes on your journey forever. Depending on the condition, a re-exam in the future might see you back on the road. Remember, your health is the real horsepower here. Stay healthy, stay safe, and keep on truckin'!





# Chapter 4 Practicing at Driving School

As you gear up for the final test, it's essential to invest time in a reputable driving school.

This school will not only equip you with the necessary skills but also provide the certification needed before undertaking the ultimate challenge. Let's break down the training process into three foundational steps, each paving the way for success on the test road.

# 4.1 CDL TRAINING (3 STEPS)

# TRUCK INSPECTION

Learn the art of meticulously inspecting your truck before hitting the road. This step is crucial, not just for the test but for your overall safety and the safety of others on the road. Understand the key components to check, from the engine and brakes to lights and tires. Your ability to identify and articulate potential issues during the inspection is a fundamental skill that will serve you well on the road.



# **BEACON TEST**

The beacon test focuses on your proficiency in using the truck's signals and indicators. This step ensures you can effectively communicate with other drivers on the road. Practice using turn signals, brake lights, and hazard lights. Understand the importance of clear communication in different driving scenarios, from lane changes to stops and turns.



# **ROAD TEST**

The grand finale! The road test evaluates your overall mastery of driving skills and application of everything learned. Navigate you've through real-world scenarios, showcasing your ability to handle the truck confidently, make safe decisions, and abide by traffic rules. Your performance on the road test determines whether you're ready to embark on your CDL journey.

### DRIVING SCHOOLS RECOMMENDATIONS





**EXPRESS-DRIVINGSCHOOL.COM** 

CDLDRIVINGACADEMY.COM



# 5

# Chapter 5 Final Road Test

Welcome to the final stretch of your CDL journey! As you gear up for the ultimate road test, let's demystify the process, from scheduling your appointment to the triumphant moment of holding your CDL in hand.

## 5.1 SCHEDULING YOUR ROAD TEST

Head to the New Jersey Motor Vehicle Commission (NJMVC) website to schedule your road test appointment. Choose a date and time that aligns with your preparation and ensures you're at your best.

### 5.2 THE ROAD TEST

The road test comprises various components, assessing your ability to navigate real-world driving scenarios. Expect to demonstrate your skills in areas such as turning, parking, and adhering to traffic rules. You'll also undergo a vehicle inspection, showcasing your proficiency in checking the truck for safety and operational standards.

# ON THE DAY TEST, YOU WILL PERFORM:

Truck Inspection Beacon Test Road Test

# PRO Tip

If you don't pass all the exams the first time, don't worry! At your next appointment, you will not need to retake the tests you have already approved.

### 5.3 OBTAINING YOUR CDL

Upon successfully passing all the tests, you're on the home stretch to acquiring your CDL. Visit the NJMVC to finalize the process.

Pay \$42 for the four-year CDL plus \$2 for each endorsement, and within a short period, your hard-earned CDL will be mailed directly to your house.



# **FOLLOW DANILO SILVA**

- fb.com/DaniloSilvaUS
- @danilolucasita
- youtube.com/@danilosilvaus
- X twitter.com/danilosilvaus
- in linkedin.com/in/danilosilvaus

# Celebrate you've earned it!

And there you have it, my future trucking legends. Congratulations on embarking on this journey! May your roads be smooth, your gears shift like a dream, and your trucker tales be nothing short of legendary.

Until next time, keep on truckin'!

-Danilo Silva



# Subscribe to our Newsletter!

Subscribe for curated insights, promotions, and job opportunities delivered to your inbox every two weeks!

**ACCESS: SUBSCRIBE.DANILOSILVA.US** 

THIS EBOOK IS OFFERED BY



# **EZ Multi-Service**

Truck Repair & Fleet Services in Newark, Nj www.ez-multiservice.com



# **DI Trucking**

**Transportation Company Focused on Providing Dump Truck Hauling Services** 

www.ditrucking.com